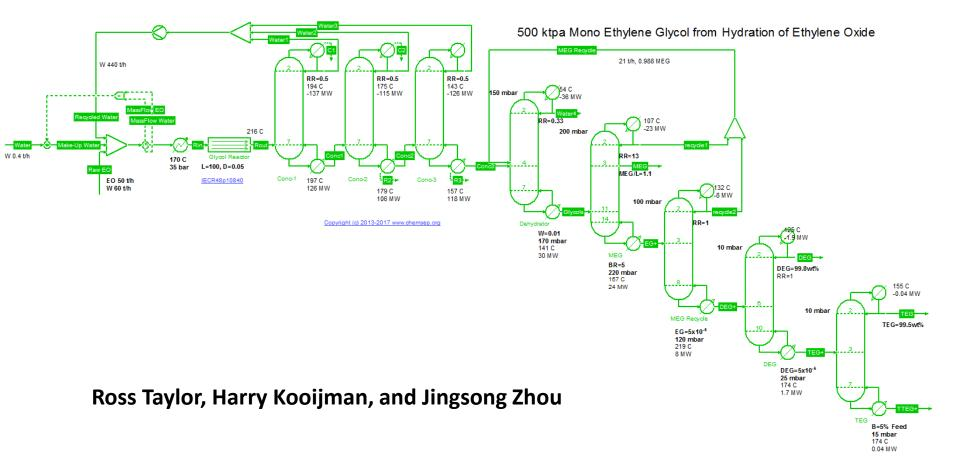
Process Optimization using CAPE-OPEN Tools





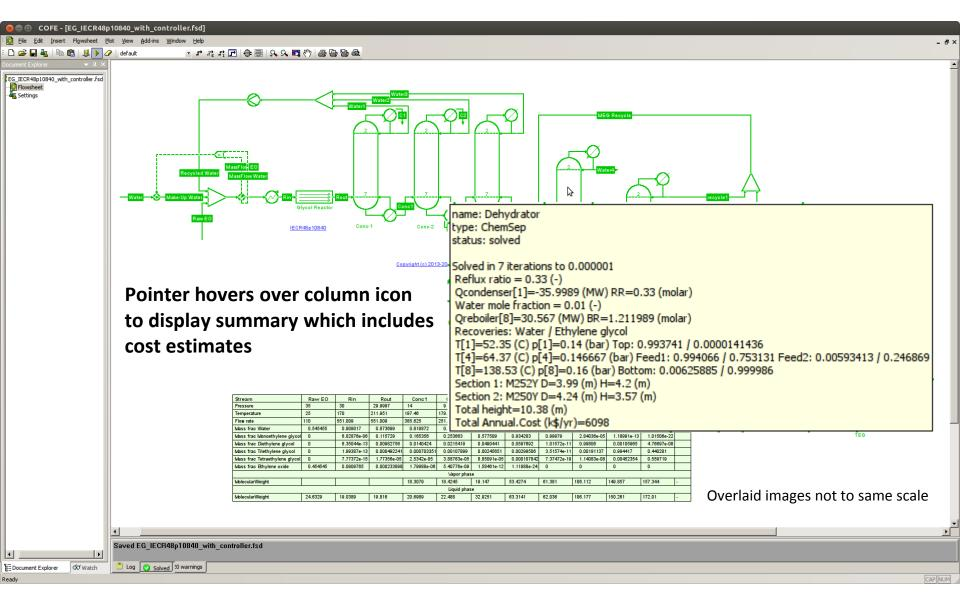


Outline

- Rating and Cost Estimation
- Export to Column Vendor Tools
- Faster Rate-Based Column Simulations
- Iconography
- Equation-Oriented (and Rate-Based) Parallel Column Model
- Other Topics

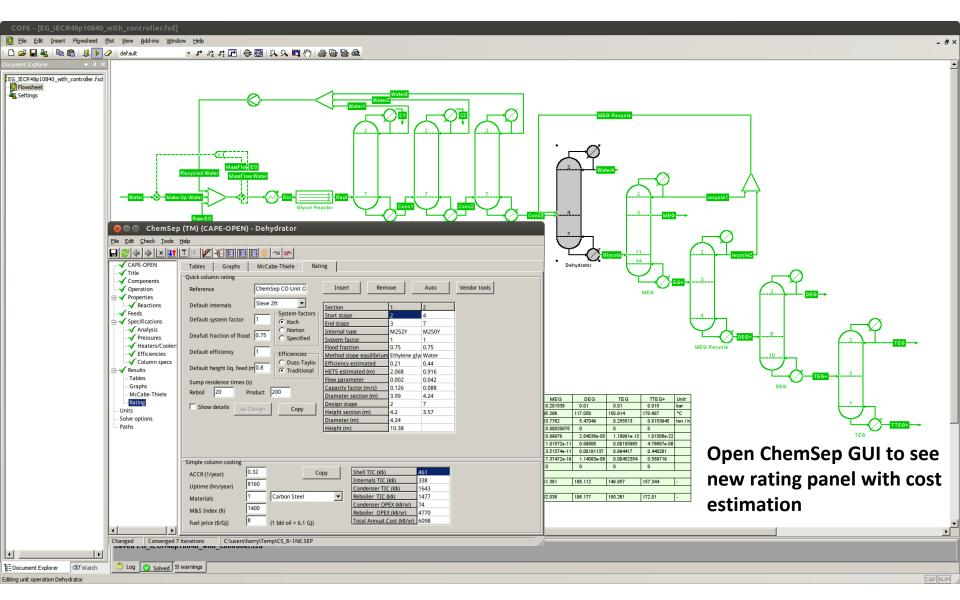
Column Rating and Cost Estimation in ChemSep





Column Rating and Cost Estimation in ChemSep





Desire to compare process lineups on economic basis

- Need for basic cost information in PME
- Actual cost calculations performed in UO

Simple cost functions in ChemSep

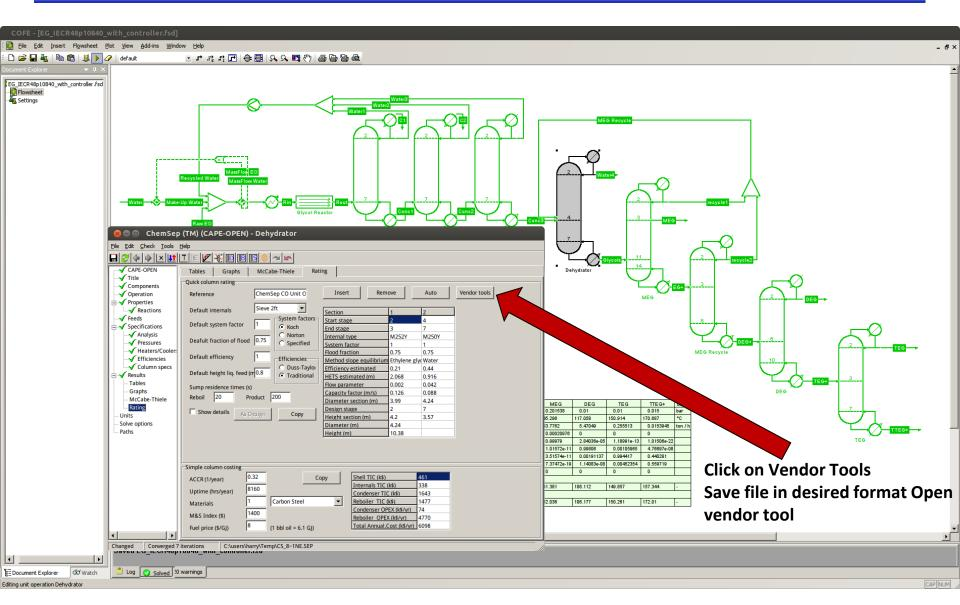
- Sum costs of vessel, internals, and heat exchangers
- Add energy cost (but pumping costs ignored here)
- To be documented

Simple column costing						
ACCR (1/year)	0.32		Сору		Shell TIC (k\$)	461
	8160			1	Internals TIC (k\$)	338
Uptime (hrs/year)				_	Condenser TIC (k\$)	1643
Materials	1	Carbon Stee	4	·	Reboiler TIC (k\$)	1477
	1400	·		_	Condenser OPEX (k\$/yr)	74
M&S Index (\$)	1400				Reboiler OPEX (k\$/yr)	4770
Fuel price (\$/G)	8	(1 bbl oil = 6.	1 GI)		Total Annual.Cost (k\$/yr)	6098
	· · · ·	•				



Export to Vendor Tools







KGTower from Koch Glitsch

G LOADINGS			IG PACKED TOWER DESIGN				
File Edit Units Window	Help		File Options Units Window	Help			
Project Name ChemSet	p CO Unit Operation "Deh	drator" in COFE Flo	Project Name ChemSep	CO Unit Operation "D	ehvdrator" in COFE Flow	/sheet	
Tower Name Tower			Tower Name Tower				
Case Name Case			Tond				
Case			Case Name Case				
	Load 1	Load 2		Load 1	Load 2		
Zone		S2	Zone	S1	S2		
Description		Max.load	Description	Max.load	Max.load		
Tray or Bed Number	r 2	4	Bed Number	2	4		
Vapor Mass Rate kg	g/hr 54450.14	40340.64	Packing Type	FLEXIPAC®	FLEXIPAC®		
	g/m3 0.093344 Cal			(Metal)	(Metal)		
	m3/s 162.04	116.77	Packing Size	250Y	250Y		
	cP 0.010563 % 0.00	0.011024		Effic.	Effic.		
initia reacto	% 0.00	0.00		Enic.	Ellic.		
	0.00	0.00	Tower Diameter mm	4190.00	3950.00		
Liquid Mass Rate	kg/hr 13489.81	129584.9	Number of Layers	0.0	0.0		
	kg/m3 986.2022	981.1357	Packing height mm	0.00	0.00		
Volume Rate	m3/hr 13.679	132.076	Capacity, Const. L/V %	73.08	82.31		
	ne/cm 67.58926	57.03806	System Limit %	58.49	49.59		
Viscosity	cP 0.526234	2.319535	Fs m/s*(kg/m3)^0.5	3.59	2.95		
Min. Rate Max. Rate	% 0.00 % 0.00	0.00	Cv m/s	0.114	0.094		
	0.00	0.00	Liquid Load m3/hr/m2	0.99	10.78		
System Factor 1.00	0 Load OK	Load OK	Pressure Drop mbar/m	3.598	2.976		
	Min Design	Max					
Select Design : TRA	AYS PACKIN	GS DEMIST					



SulCol from Sulzer ChemTech

if Śulcol 3.2.20
File Edit Project Window Help
🗋 🗁 🛃 🎒 💁 🥵 🔮 Unit Type: SI 🔹 Material: AISI 🔹 🔳 No NTS/HETP
Loadings - C:\Users\Harry.Kooijman\AppData\Local\Temp\test.sulcol Sec. Packing
I Diam [mm] Fluid Data > Packing Design > Packing-Type Height [m] NTS req. HETP [mm] (1)
Flows G L ρ G ρ L σ η L G Cap F-F Liq. load Δp/ Δz hl dp [kg/h] [kg/m²] [mN/m] [cP] [%] [Pa^*0.5] [m²/m²h] [mbar/m] [%] [mbar]
Top 54450.1 13489.8 0.093 986.20 67.59 0.526 0.0106 62.1 3.59 0.99 4.04
Btm 40939.1 13509.9 0.093 986.21 67.62 0.522 0.0106 48.4 2.70 0.99 2.35
Text Section 1 System factor 1.00
Sec. Packing
2 Diam [mm] Fluid Data → Packing Design → Packing-Type Height [m] NTS req. HETP [mm] 3950 \$2 stages 4(max)/! ▼ Packing2 M250.Y 2.940 2.0 1470
Flows G L ρ G ρ L σ η L η G Cap F-F Liq. load Δ p/ Δ z hl dp [kg/h] [kg/m²] [mN/m] [cP] [%] [Pa^*0.5] [m ³ /m²h] [mbar/m]
Top 40340.6 129584.9 0.096 981.14 57.04 2.320 0.0110 84.0 2.95 10.78 3.88 4.6 9.59
Btm 38965.3 65074.3 0.098 980.71 56.86 2.304 0.0110 68.6 2.82 5.41 2.64
Text Section 2 System factor 1.00 Geom. Details
Total sections Column data
2 p top mbar ▼ 146.70 Δ p total [mbar] 22.35
Current Section: 1
Sulzer Num Off Caps Off



WinSorp from Raschig GmbH

iid Dynamics 1.1.3							
its	US Units	Active	Active	Active	Active		
out values		Section 1 - Input	Section 2 - Input	Section 3 - Input	Section 4 - Input		
Bed	2	S 1	S 2				Section 1
Position	N2.	Stage 2	Stage 4			Column	ChemSep CO Unit Operation "I
Column diameter	mm		3950			Remark	Section #0
Flood factor	%				0	Column	Section 2 ChemSep CO Unit Operation "[
Bed height	/o mm	3990	2940				
Liquid		3330	2540			Remark	Section #1
Flow rate	kg/h →	13489.81	129584.9			Column	Section 3
Density	kg/m3	986.2022	981.1357				
Viscosity	mPa.s	0.526234	2.319535			Remark	
Surface tension	mN/m	67.58926	57.03806				Section 4
Tum up/down Gas	%	133.3333	133.3333			Column Remark	
Flow rate	kg/h 👻	54450.14	40340.64				
Density	kg/m3	0.0933436	0.0959631			Copy data	from
Viscosity	mPa.s	0.0105633	0.0110238				•
Tum up/down	%	100	100			Delete dat	a from
System factor / Foam fac	-	1	1				•
System ractor / roam rac							
	Packing	Raschig Pak 250 Y Metal	Raschig Pak 250 Y Metal	Picture	Picture	Packing D Packing for	etails r Packing type
Itput							Raschig Pak 250 Y Metal
Calculation according to I		Section 1 Output	Section 2 Output	Section 3 Output	-Section 4 Output	-	
F - Factor	Pa^0.5	3.59	2.95				Raschig Pak 250 Y Metal
Liquid load	m3/m2.h	1.32	14.37			Sec 3	•
Flood factor	%	62.3	89.7			Sec 4	•
Hold-Up	m3/m3	0.009	0.065				
Dry Pressure drop	mbar/m	3.37	2.34				
Spec. Pressure drop	mbar/m	3.6	4.28				
Pressure drop	mbar	14.37	12.57				
Working range from	%	32	22				
Working range to	%	128	89				
System limit	%	59.6	50.5				late Print
Pressure drop for high pressure distillation	mbar/m	3.6	4.28			Calcu	
aph / a	%	55.6	82				Exit



Rate-based models inevitably slower than equilibrium stages

- Actual number of stages (not some hypothetical lower number)
- Flow models other than *mixed* require extensive matrix computations

New rate-calculation procedures speed up these models

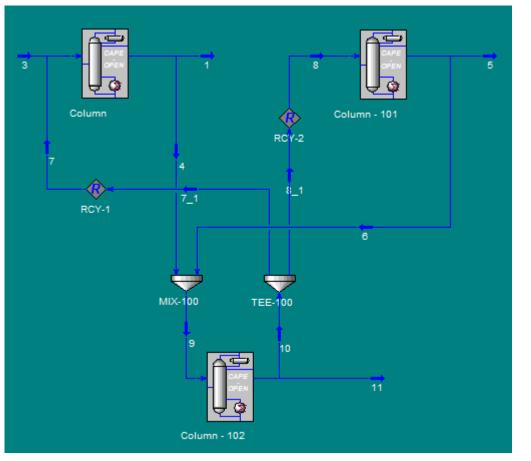
- Speed increase depends on number of components
- Nearly 20 times faster for 50 stage debutanizer with 42 compounds

COSE compounds

- Require frequent calls to PME for basic property information
- ChemSep now writes same to local databank
- Calculation time decrease when used with ChemSep thermo
- Significant aid when troubleshooting reduces need for PME



CAPE-OPEN icon in some PMEs do not adequately represent UO



Multiple ChemSep UOs in UNISIM Design

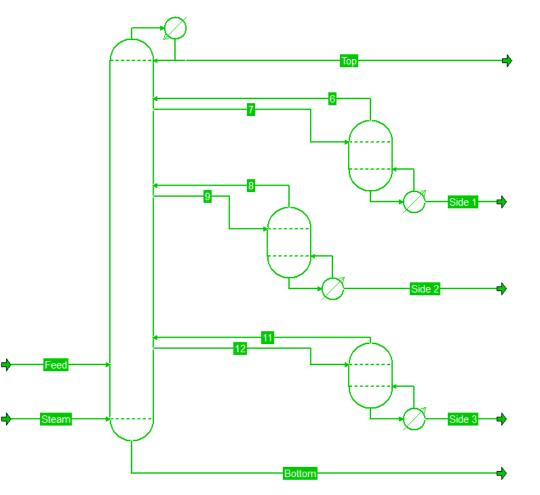
- Icons not representative
- Only one has a condenser
- Only one has reboiler
- Multiple products appear as one
- Multiple feeds appear as one



Iconography

Adaptive icons in COCO

- Reflect actual configuration
- Automatically change when configuration changes



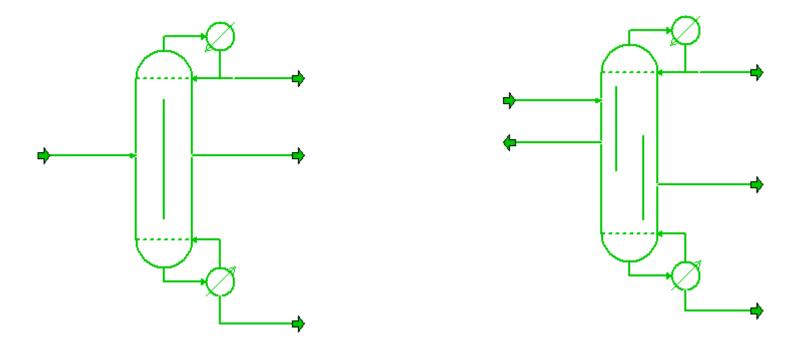
Iconography



- ChemSep writes icon structure to sep file in COCO format
- COCO reads sep file, checks if icon has been changed
- If new icon, COCO asks to update icon
- UO could write icon as SVG image
- PME reads UO output, determines from checksum if icon changed
- PME displays new icon



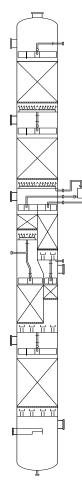
Is COCO the only PME that permits newly designed icons?



Dividing Wall Column (DWC) icons for COCO



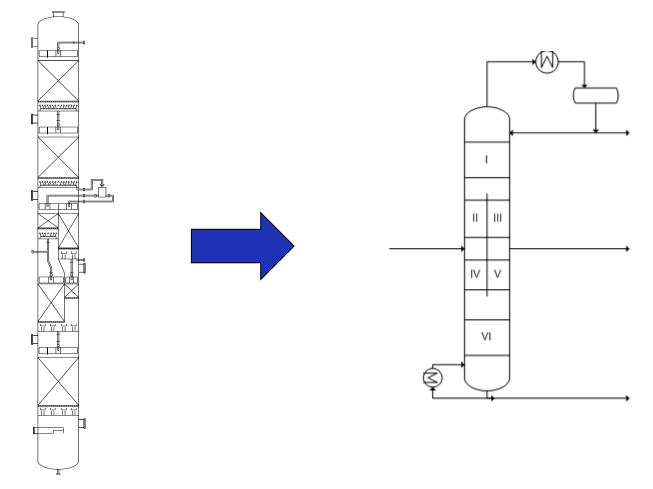
Dejanović et al. Aromatics DWC



Dejanovic, I., Matijašević, L., Jansen, H., & Olujic, Z. (2011). Designing a packed dividing wall column for an aromatics processing plant. *Industrial & Engineering Chemistry Research*, **50**(9), 5680-5692.



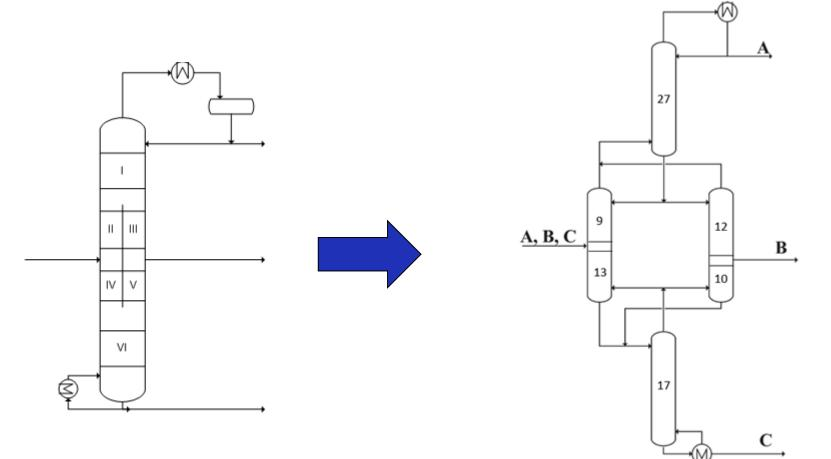
Dejanović et al. Aromatics DWC



Dejanovic, I., Matijašević, L., Jansen, H., & Olujic, Z. (2011). Designing a packed dividing wall column for an aromatics processing plant. *Industrial & Engineering Chemistry Research*, **50**(9), 5680-5692.



Dejanović et al. Aromatics DWC



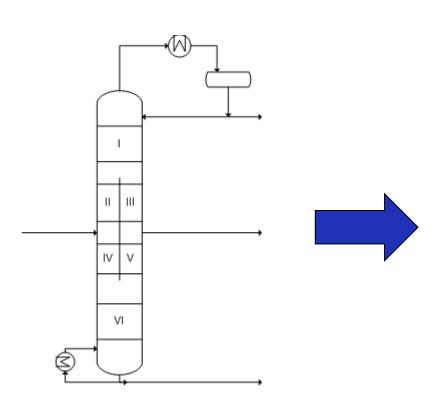
Multi-column model

Dividing Wall Columns

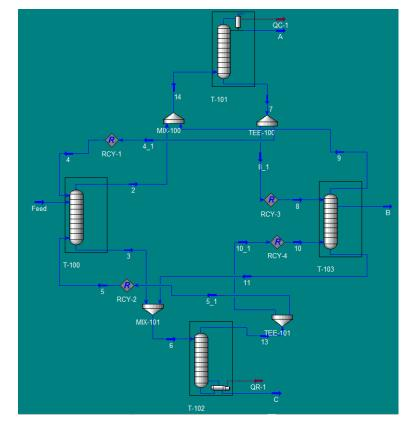


Generally modeled as multi-column systems

Dejanović et al. Aromatics DWC



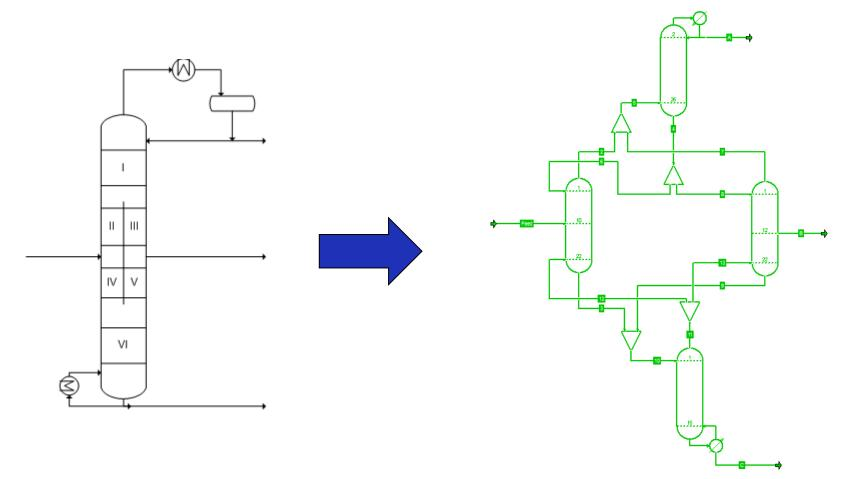
Multi-column model in UNISIM Design





Dejanović et al. Aromatics DWC

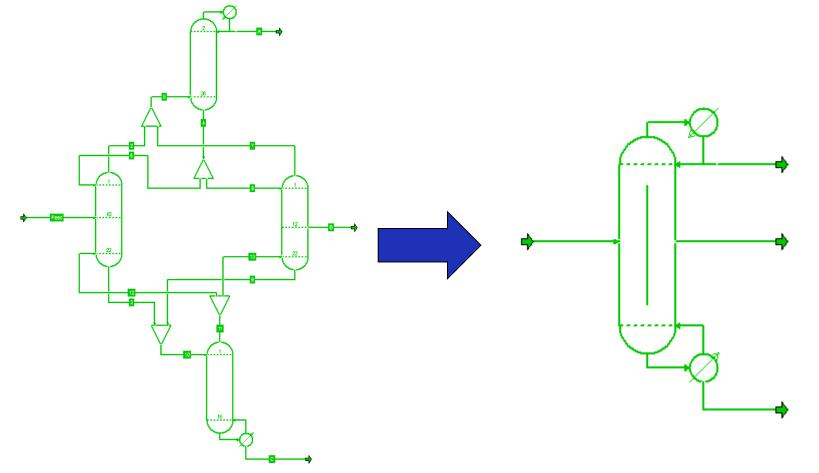
Multi-column model in COCO







DWC icon hides subflowsheet

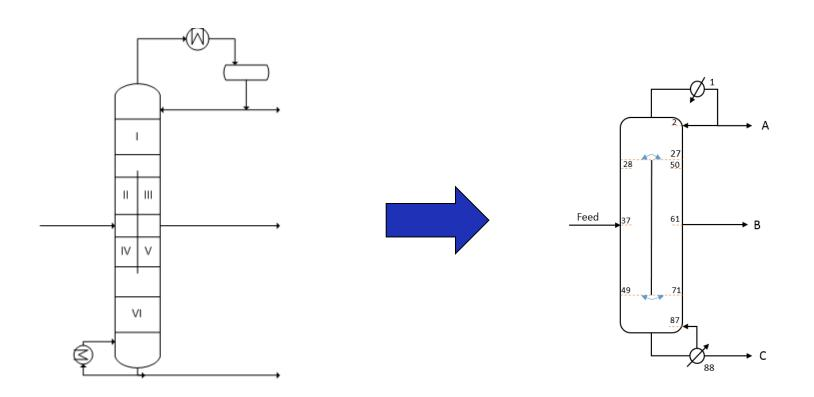




ChemSep Parallel Column Model (PCM)

Dejanović et al. Aromatics DWC

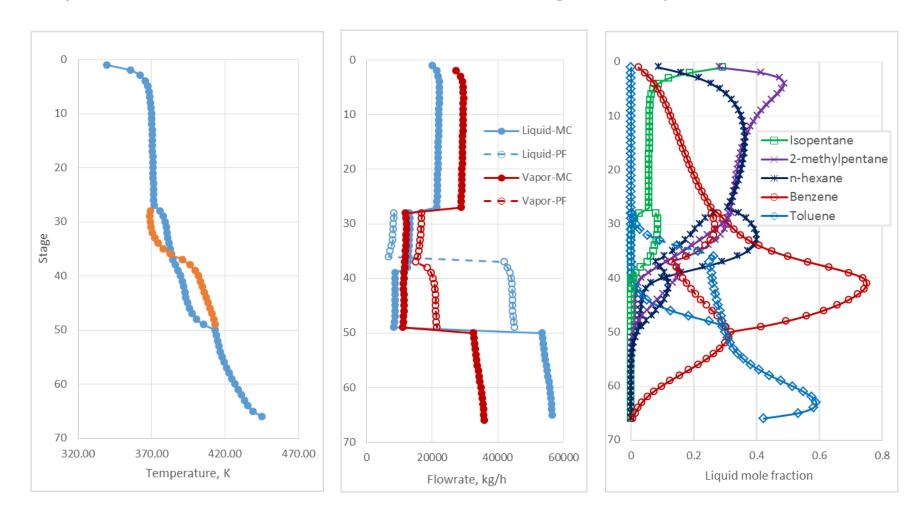
Equation-based ChemSep PCM



Dividing Wall Columns

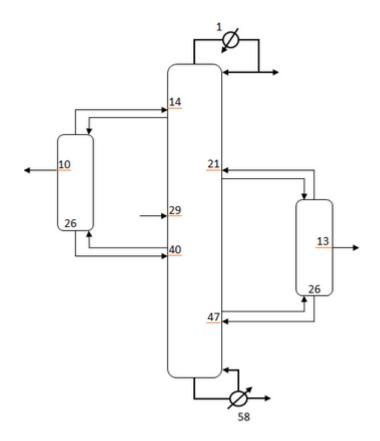


Dejanović et al. Aromatics DWC Modelled Using ChemSep PCM

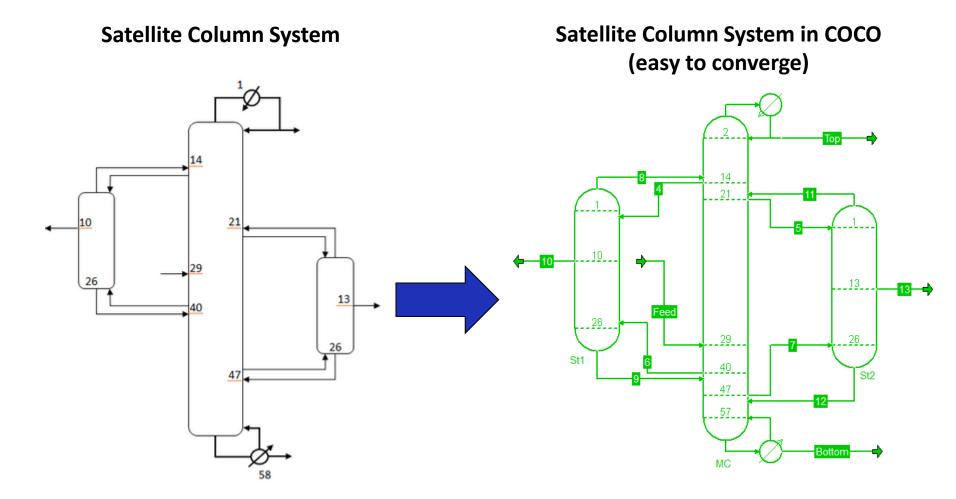




Satellite Column System

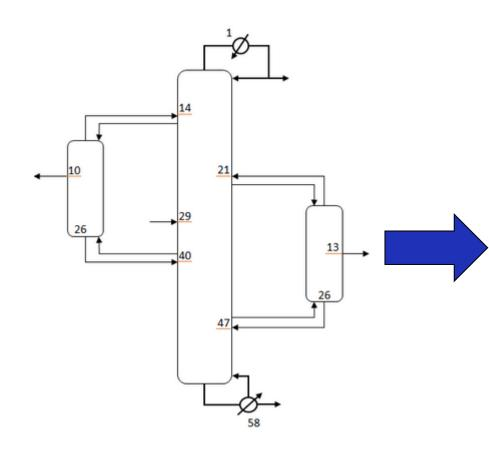


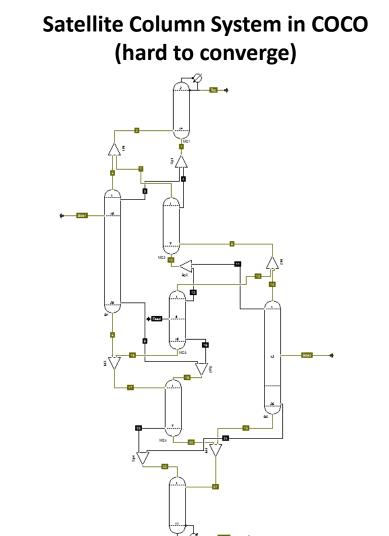






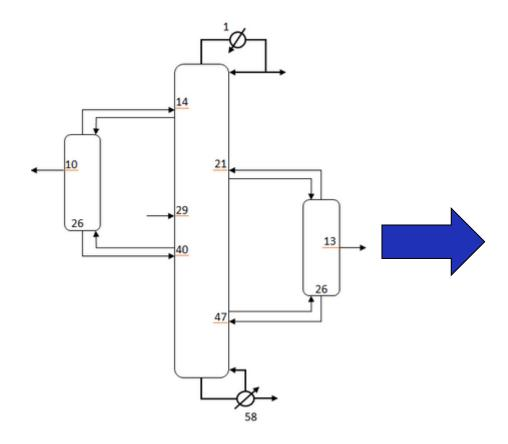
Satellite Column System



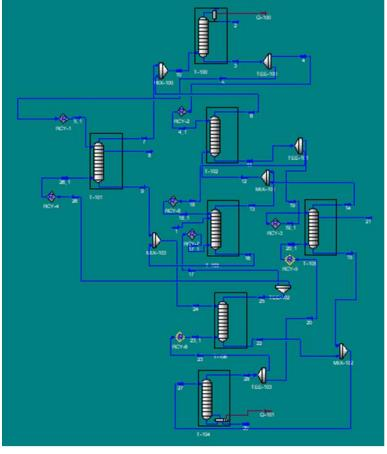




Satellite Column System



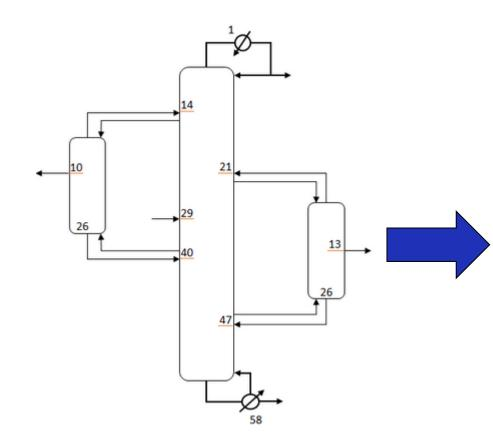
Satellite Column System in UNISIM Design

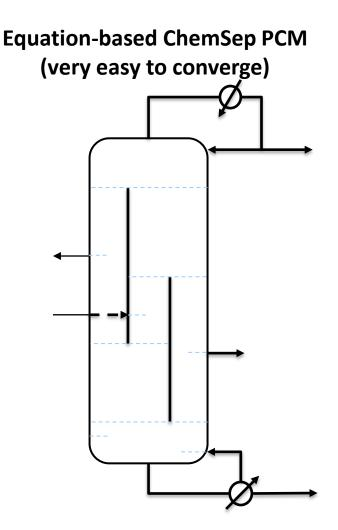




ChemSep Parallel Column Model (PCM)

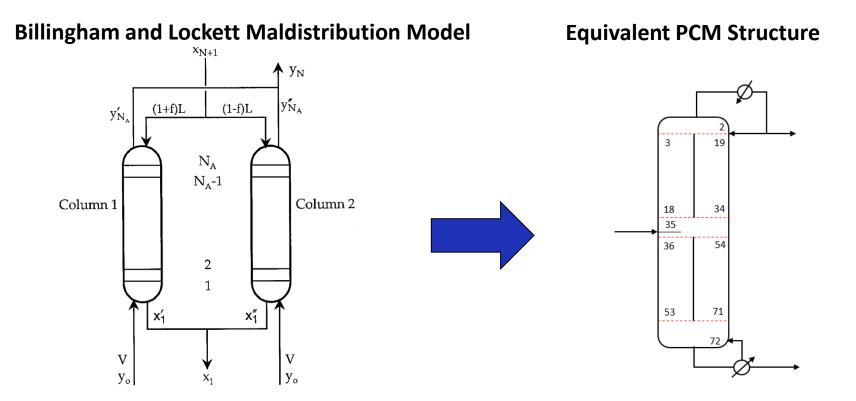








ChemSep PCM can be used to model maldistribution



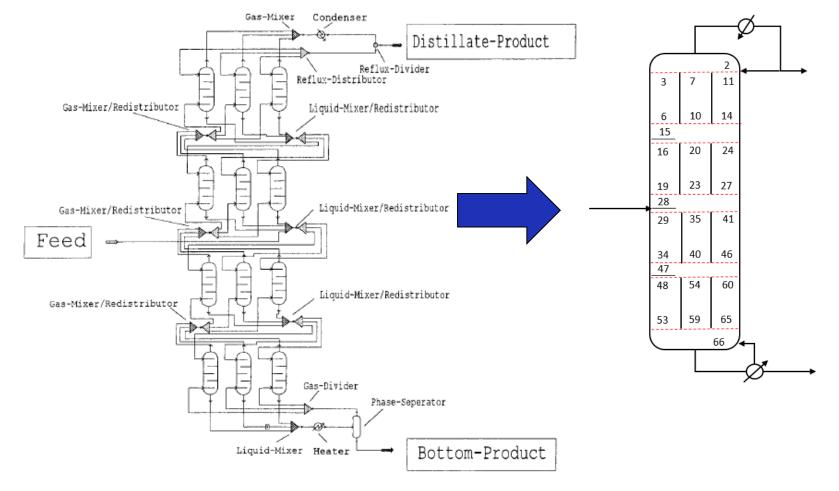
Redistributors modeled as stages with no mass transfer



ChemSep PCM can be used to model maldistribution

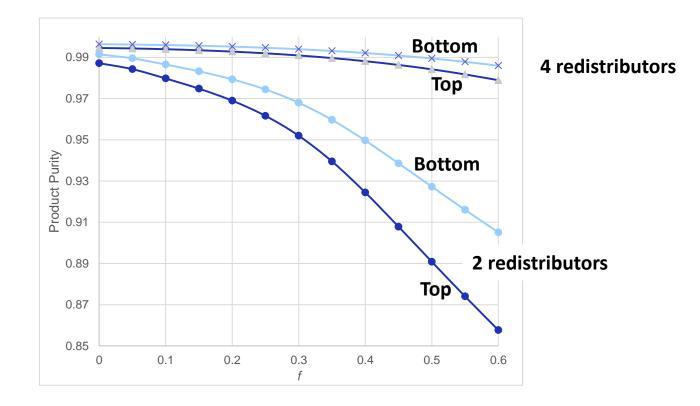








ChemSep PCM can be used to model maldistribution



Significant influence of the number of redistributors



Thermo 1.0 vs Thermo 1.1

- Some ChemSep users unable to use Thermo 1.1
- ChemSep NOT in favor of deprecating 1.0 while this state continues

Specific gravity at 60 F as property constant

Conclusion



New in ChemSep Version 7.2

- Fitting of Group Contribution Model (e.g. UNIFAC) Parameters
- Rapid rating and costing
- Export to column vendor tools

Faster rate-based simulation (much faster in some cases)

Wish List

- Adaptable and editable icons in all but COCO (which already has them)
- Pointing at a UO displays simulation summary for that UO (possible in COCO)
- Do not deprecate Thermo 1.0 until all users can easily use Thermo 1.1
- Specific gravity at 60 F as property constant

Propose CAPE-OPEN Cost Library (COCL) of basic callable functions

- Cost of metal
- Cost of steam at different levels
- Cost of pressure vessel
- M+S index + Energy cost functions imply currency (basis should be US dollar)



Parallel Column Model

- Dividing Wall Columns, Maldistribution, Multi-column Systems

